
FOREST & MEADOW CHOCOLATE MOUSSE, GANACHE, CHOCOLATE SPONGE, PEAR, CHOCOLATE CRUMBLE, PINE NEEDLE GEL	14.50
ALL ABOUT THE PLUM Cinnamon mousse, plum ragout, honey madeleine, almond crumble, honey & plum gel, plum ice cream	м 14.50
LEMON PAVLOVA Blood orange sorbet & gel, lemon ganache, lime meringue, citrus fruits	14.50
LIME PIE "SAVANNAH" On lemon sablé, basil-coconut ice cream, plum gel, meringue, cress, white chocolate cream	14.50
Stirred Iced Coffee Mocha- and Vanilla Ice Cream, Coffee, Baileys Cream and chocolate Crunch	12.50
CLASSIC «CRÊPE SUZETTE» FLAMBÉED AT THE TABLE FOR 2 OR MORE WITH ORANGE SYRUP, GRAND MARNIER, ORANGE SEGMENTS, WHIPPED CREAM, VANILLA ICE CREAM PER PERS	son 16.50
SCOOP ICE CREAM Whipped Cream	4.50 1.50
CHEESE SELECTION BY JUMI, SERVED OFF THE BOARD ALL CHEESES ARE SERVED WITH TRUFFLE HONEY, PEAR MUSTARD, OLR GRAPE MUST HONEY, ALONG WITH A PIECE OF HOMEMADE FRUIT BREAD	
5.90 PER CHEESE VARIETY AT 30 GRAMS	
EXCELLENT COMPLEMENT TO OUR DESSERTS AND EXQUISITE JUMI CHEESES: DULCESCO, COTTINELLI, AOC GRAUBÜNDEN, 2018 5 CL	10.00
CHÂTEAU GUIRAUD 1ER CRU CLASSE, SAUTERNES AC BORDEAUX, 2012 5 CL	12.00

CHEESE BY JUMI THE WILD YOUNG CHEESES FROM THE EMMENTAL REGION

ALL CHEESES ARE SERVED WITH TRUFFLE HONEY, FIG MUSTARD, OLR GRAPE MUST HONEY, ALONG WITH A PIECE OF HOMEMADE FRUIT BREAD

5.90 PER CHEESE VARIETY AT 30 GRAMS





BSOFFNIG

RAW MATERIAL: GRAIN-FREE COW MILK PRODUCTION: FROM SWISS RAW MILK CHEESE TYPE: SEMI-HARD CHEESE, FAT 45% ALTITUDE OF MILK SOURCE: 686 – 1107 METERS, EMMENTAL CHEESE WHEEL SIZE: 7 KILOGRAMS AGE: 11 MONTHS



TOMME MAMELLE

RAW MATERIAL: GRAIN-FREE COW MILK PRODUCTION: FROM SWISS RAW MILK CHEESE TYPE: SEMI-HARD CHEESE, FAT 54% ALTITUDE OF MILK SOURCE: 686 – 1107, EMMENTAL CHEESE WHEEL SIZE: 145 GRAM AGE: 4 WEEKS

ABE ROT




RAW MATERIAL: GRAIN-FREE SWISS COW MILK PRODUCTION: RAW MILK CHEESE TYPE: SOFT CHEESE, WASHED RIND, FAT 45% ALTITUDE OF MILK SOURCE: 1007 – 1279 METERS CHEESE WHEEL SIZE: 400 - 500 GRAMS AGE: FROM 9 WEEKS

LÈONTINE



RAW MATERIAL: GRAIN-FREE GOAT MILK PRODUCTION: FROM SWISS GOAT RAW MILK CHEESE TYPE: SOFT CHEESE, WHITE MOLD, FAT 45% ALTITUDE OF MILK SOURCE: 603 – 763 METERS, EMMENTAL CHEESE WHEEL SIZE: 180 GRAMS AGE: FROM 2 MONTHS





DOLLY

RAW MATERIAL: GRAIN-FREE SWISS SHEEP MILK PRODUCTION: WITH SHEEP RAW MILK CHEESE TYPE: SOFT CHEESE, WHITE MOLD, FAT 50% ALTITUDE OF MILK SOURCE: 686 – 1107 METERS, EMMENTAL CHEESE WHEEL SIZE: 150 GRAMS AGE: FROM 20 DAYS



TRÜFFEL LA BOUSE

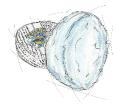
RAW MATERIAL: GRAIN-FREE COW MILK, SUMMER TRUFFLE PRODUCTION: WITH RAW MILK CHEESE TYPE: SOFT CHEESE, WHITE MOLD, FAT 55% ALTITUDE OF MILK SOURCE: 686 – 1107 METERS, EMMENTAL CHEESE WHEEL SIZE: 240 GRAMS AGE: FROM 4 WEEKS



HÖRBI

RAW MATERIAL: GRAIN-FREE COW MILK PRODUCTION: SWISS RAW MILK WITH HERBS CHEESE TYPE: HARD CHEESE, FIT 50% ALTITUDE OF MILK SOURCE: 686 – 1107 METERS, EMMENTAL CHEESE WHEEL SIZE 6 KG AGE: FROM 8 MONTHS





BLAUE MEISE

RAW MATERIAL: GRAIN-FREE SWISS COW MILK PRODUCTION: WITH RAW MILK CHEESE TYPE: SOFT CHEESE, BLUE MOLD, FIT 55% ALTITUDE OF MILK SOURCE: 749 METERS, JURA CHEESE WHEEL SIZE: 1,5 KG AGE: FROM 12 WEEKS

HORSERADISH LA BOUSE



RAW MATERIAL: GRAIN-FREE COW MILK, HORSERADISH PRODUCTION: WITH RAW ILK CHEESE TYPE: SOFT CHEESE, WHITE MOLD, FIT 55% ALTITUDE OF MILK SOURCE: 686 – 1107 METERS, EMMENTAL CHEESE WHEEL SIZE: 240 GRAM AGE: FROM 4 WEEKS